

Climbing equipment

J57012










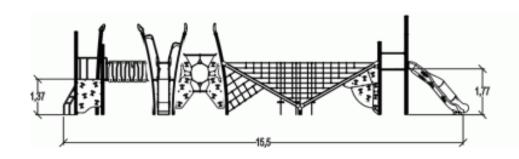
1 = 15,73m 2 = 5,47m 3 = 3,81m

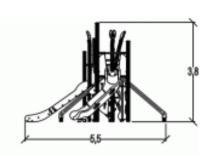


Motor disabilities Sensorial disabilities Learning disabilities









Play value :

23





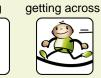




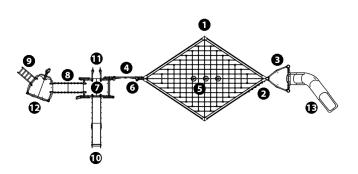








Technical information

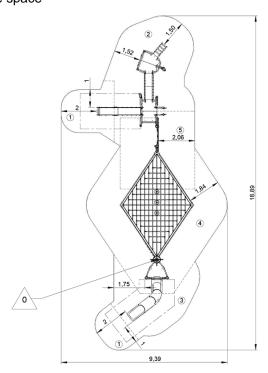


- 1 Net
- Climbing wall
- 3 Platform with no roof, Ht: 1,37m
- 4 Butterfly climbing wall
- 5 Suspended seat
- 6 Climbing wall HT: 1.37m
- Platform with no roof, Ht: 1,37m
- 8 Straight bridge
- 9 Climbing ladder
- 1.37m
- 1 Ladder Ht: 1.37m
 - Laudei
- **1**2

Installation of equipment

Impact area =

Impact area
Free space



1	1m	11,5m²
2	1,37m	23,5m²
3	1,77m	11,5m²
4	2m	40m²
5	2,35m	15m²

















28h00

1m³

101.5m²

1187kg

37kg